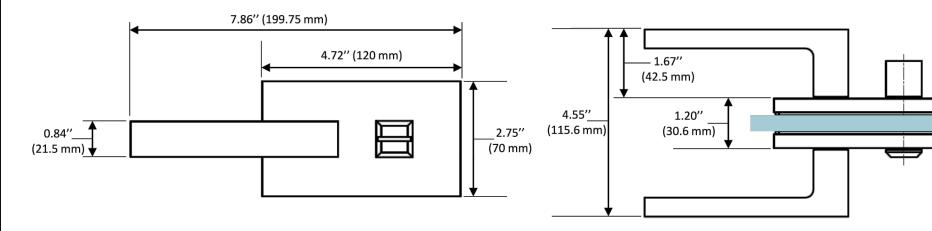
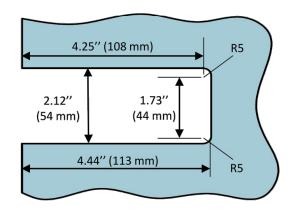
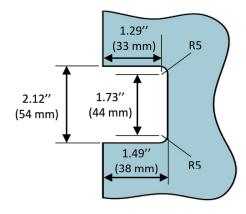
Front view Top view

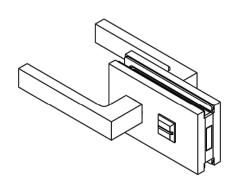


Glass Cut-out



Glass Strike Cut-out





Applicable For:

SSGWLM4 SSGWLM5 SSGWLM6

Glass Thickness:

8 - 12.76mm

ARCHITECTURAL COMPONENTS

127A Aviva Park Dr., Woodbridge, ON, CANADA www.euroeac.com Toll Free: 1-800-465-7143

SSGWLM4, SSGWLM5 & SSGWLM6 M-LOCK DUAL ACTION

01 1 OF 1