





Euro Architectural Components (EAC) is a division of Richelieu Hardware Canada Ltd. Our continued growth as Canada's largest distributor of architectural components for the RAILING, FENCE, and GLASS industries has allowed us to maintain the highest quality of service while bringing our valued customers the latest product lines. EAC is thrilled to announce exciting additions to STYLES, our already popular line of pre-finished balusters. Along with our existing collection of modern and traditional tubular and solid balusters available in Pin Top, Drilled & Tapped, and Stainless Steel, we have introduced a new line of Coloured Stainless Steel balusters in 3 finishes and added more accessories to our STYLES line. EAC is also pleased to offer various installation methods to facilitate our customers as depicted on page iii.

#### **FINISHES**

We carry **STANDARD FINISHES** consisting of our most popular finishes. They are available in *POWDER COATED*, *PLATED*, and *STAINLESS STEEL* finishes, including our newly added *COLOURED STAINLESS STEEL* line in Gold, Graphite Black, and Satin Bronze.

We also offer POWDER COATED CUSTOM FINISHES (6 most popular seen on the following page) as well as RAW MILL FINISH balusters.

Please inquire about **MILL** and more **CUSTOM FINISHES**. Charges may apply.

#### **FACTS AT A GLANCE**

- Pre-finished
- Ready-to-install
- High quality products
- Affordable pricing
- Individually wrapped
- Expansive colour choices
- Custom finishes & designs available as special orders
- Visit our website for our extensive selection of balusters and other architectural components



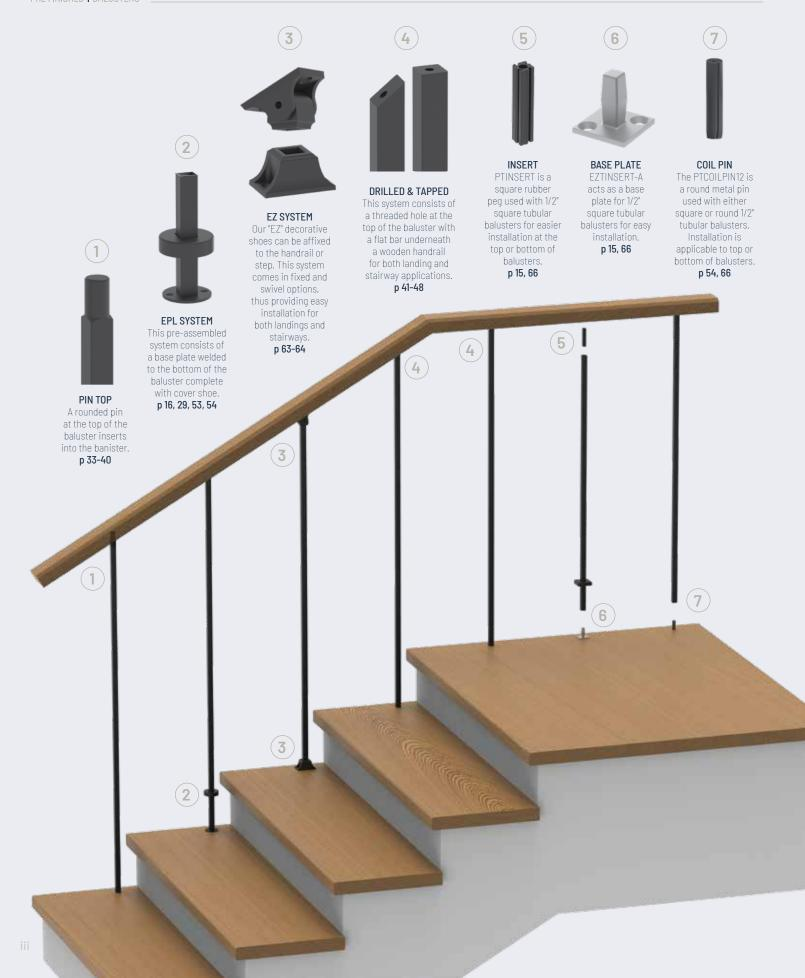
euroeac.com

### STANDARD FINISHES

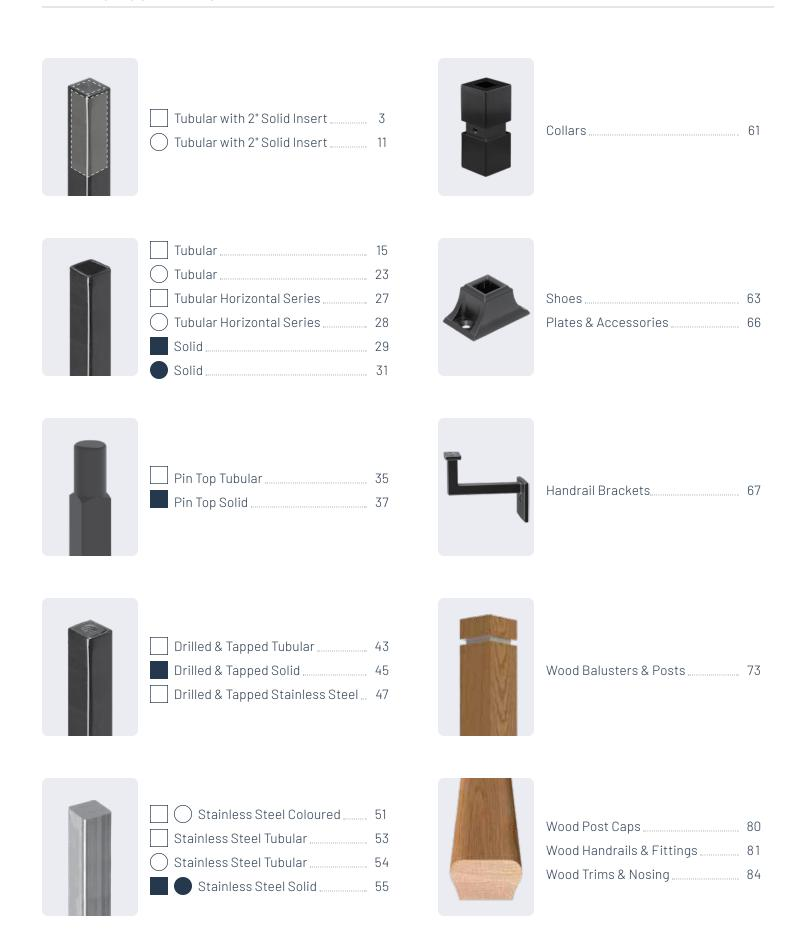


### CUSTOM POWDER COATED FINISHES





### TABLE OF CONTENTS





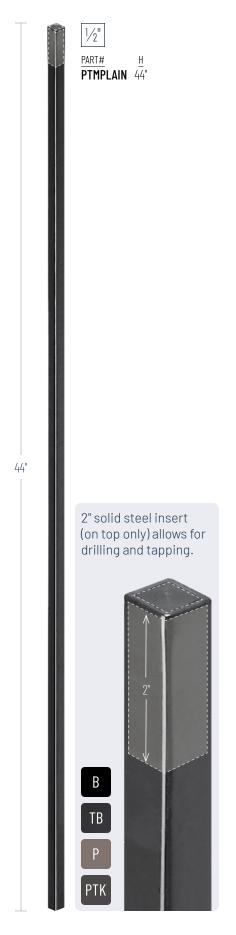


## TUBULAR WITH SOLID INSERT

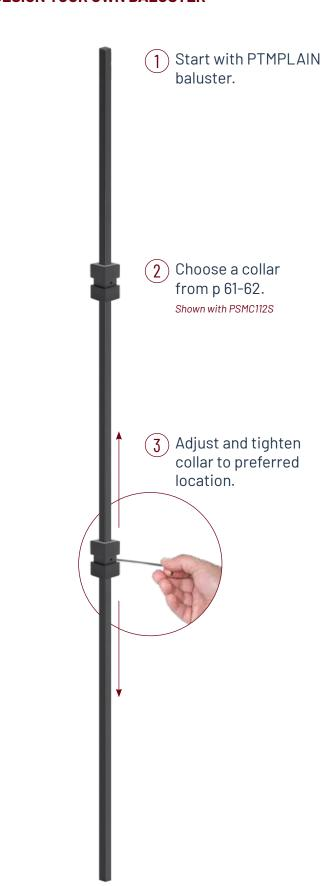
These hollow, lightweight balusters are prepared with a 2" solid steel insert to allow for easy drilling and tapping. They are available square or round, and come pre-fabricated in various contemporary designs.

The image to the right displays our 1/2" PTM1S baluster (p 5), 1/2" PTMPLAIN baluster (p 3), and 1/2" PS12712 shoe (p 4, 63) in Satin Black to complete this modern look.





### **DESIGN YOUR OWN BALUSTER**



### **ACCESSORY IDEAS**






PART# PSMC112S  $\frac{W}{1\frac{1}{8}}$ ,  $\frac{H}{1\frac{7}{8}}$ 



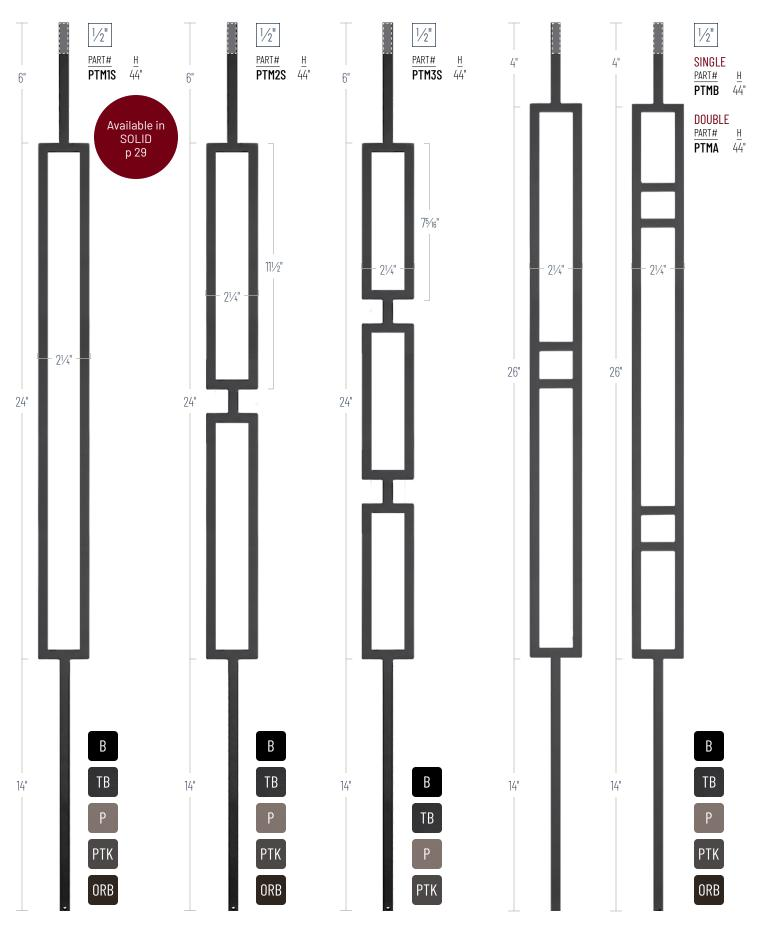


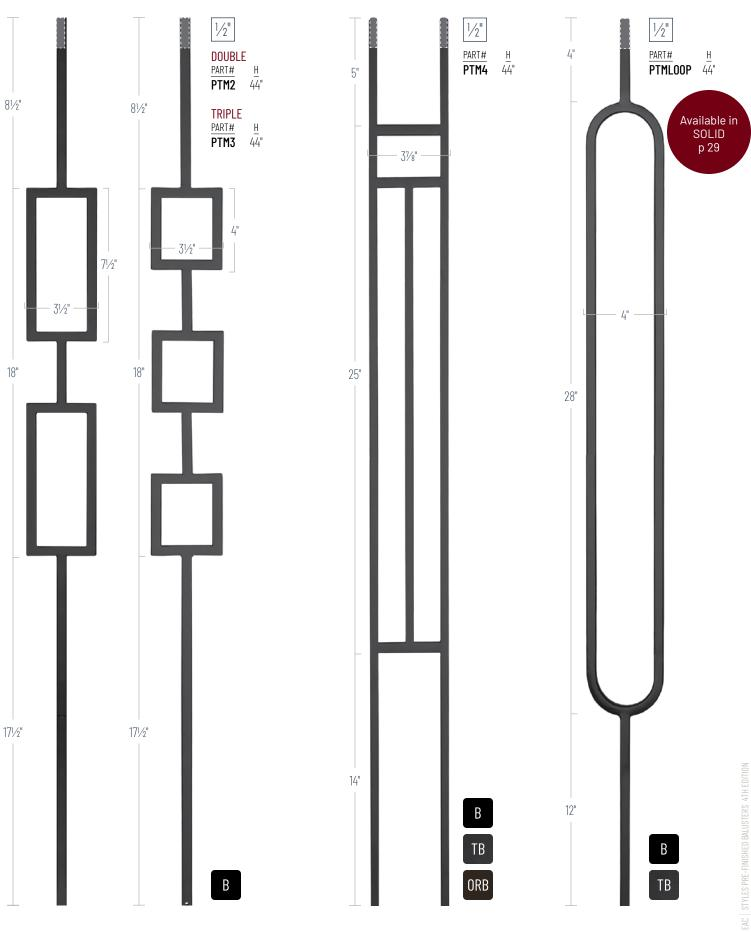
PART# PS12712

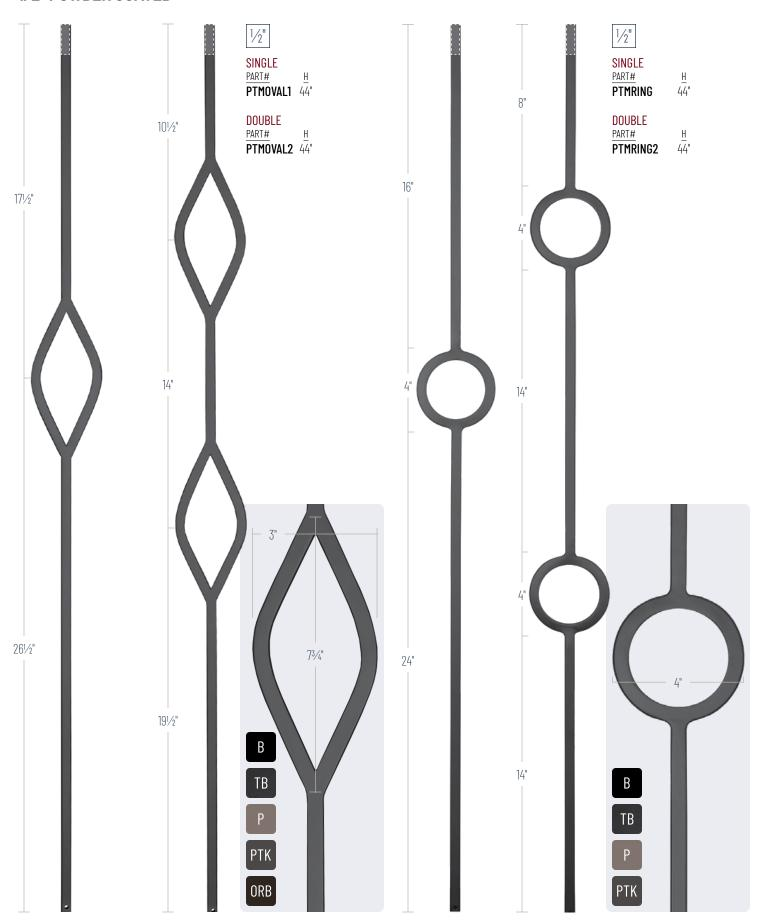
 $\frac{\text{W}}{\text{1"}}$   $\frac{\text{H}}{7!/2"}$ 



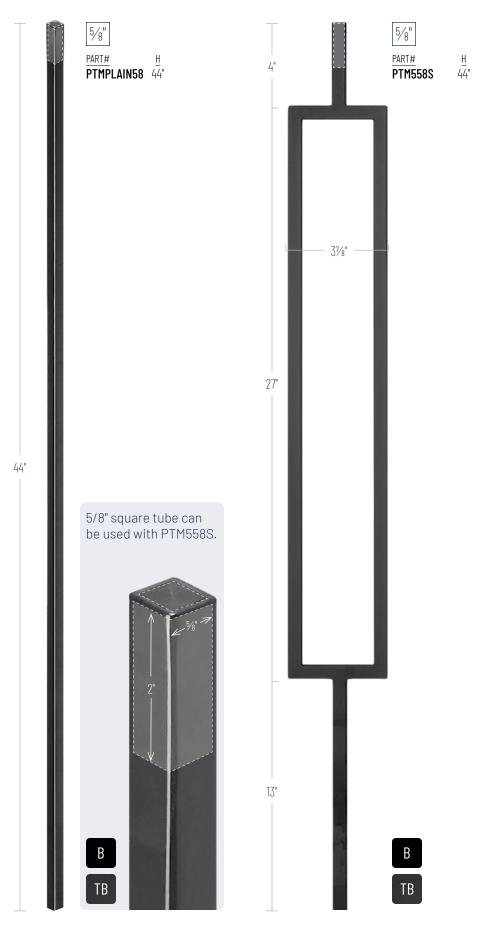





















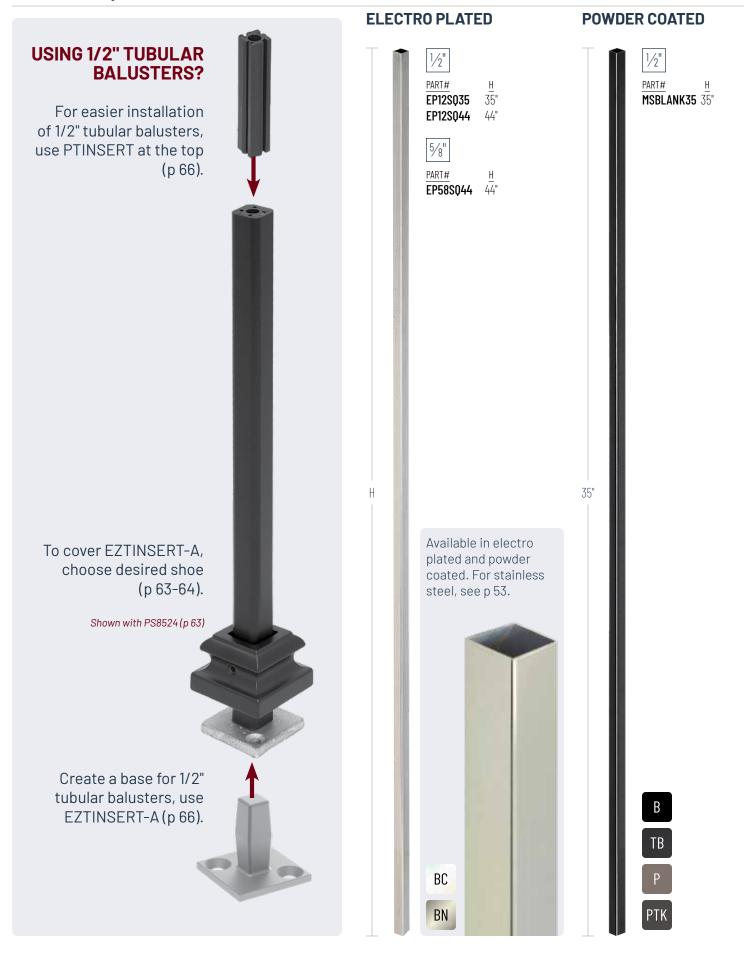


## TUBULAR & SOLID

Whether you're using our tubular or solid balusters, you will have more flexibility and control in how you finish your project. These balusters come in a multitude of styles ranging from contemporary to traditional.

The image to the right uses our 5/8" PSL115TPS and PSL115NCS French balusters (p 32) adorned with our 5/8" PSE58 shoes (p 64) in a custom finish. Our 3 1/2" WPS31252 wood post (p 74) accented by our 3 1/2" WCA312 wood cap (p 80) in Oak put a finishing touch to this classic look.





### **WELDED BASE**



PART# <u>H</u>
PTWC35 35"
PTWC44 44"

Comes with a pre-welded base and cover.

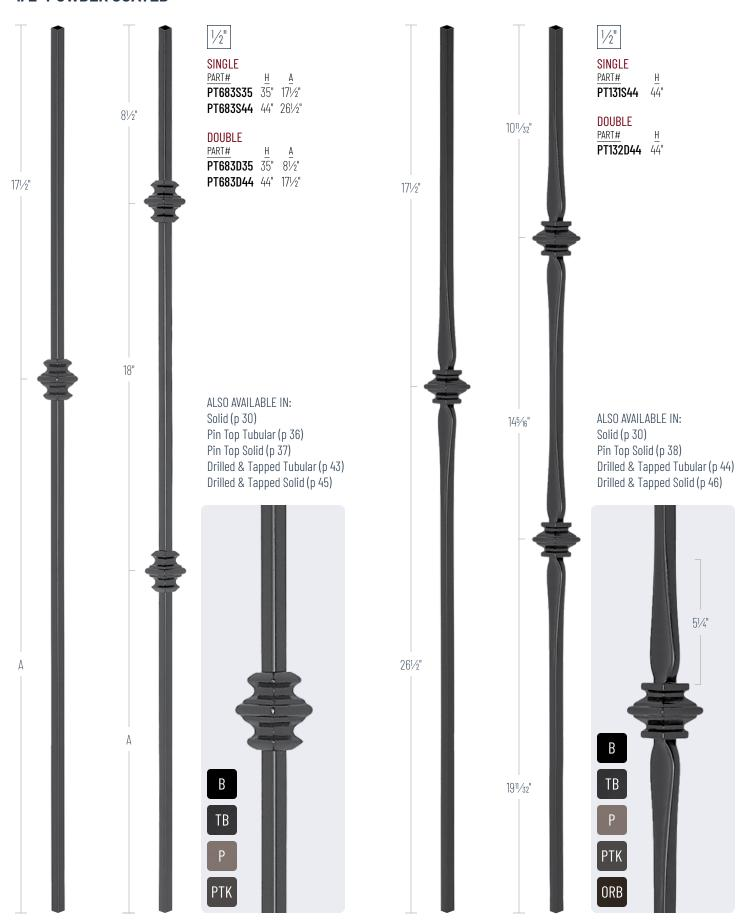


ALSO AVAILABLE IN: Solid (p 29)

Н

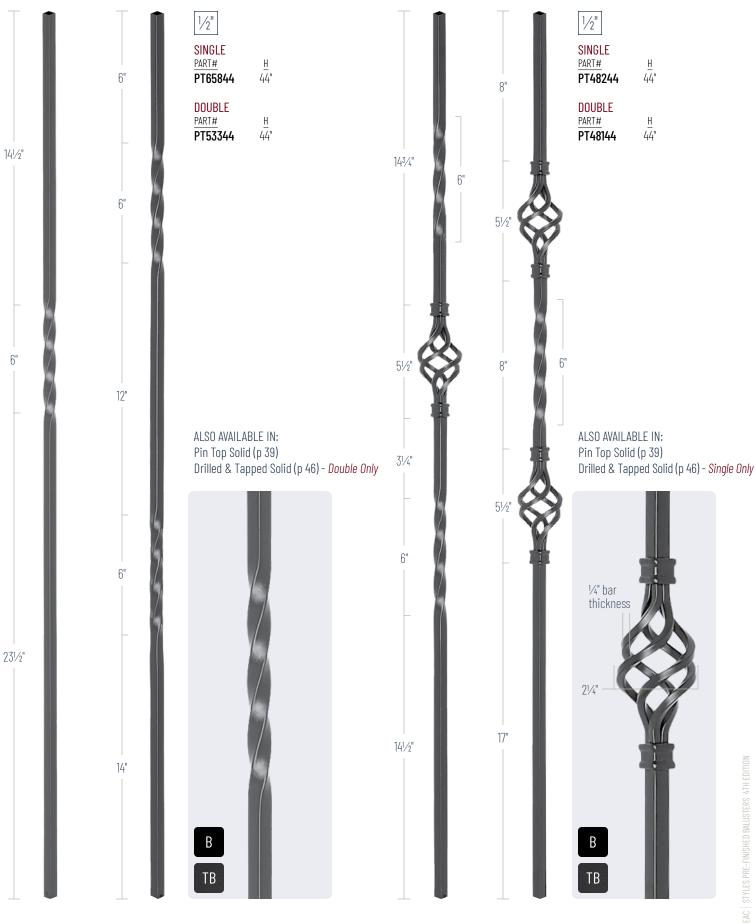


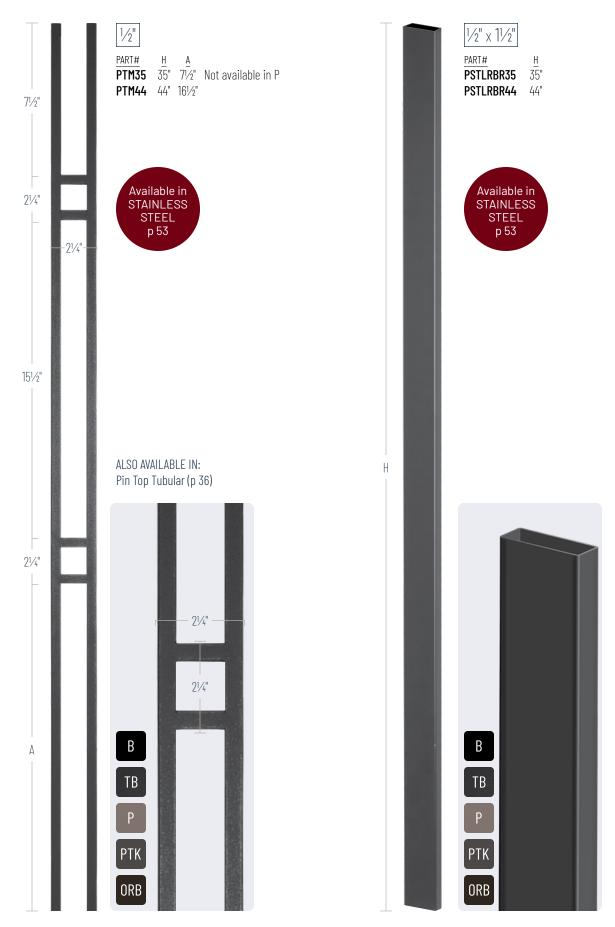














### **ELECTRO PLATED**



PART# Η Σ EP58RD35 35" EP58RD44 44"




PART# Η Σ EP34RD35 35" EP34RD44 44"

### **DESIGN YOUR OWN BALUSTER**

1 Start with EP58RD44 baluster.

2 Choose a collar from p 61.

Shown with EPC658



Adjust and tighten collar to preferred location.





PART# **EPC658** 

<u>W</u> <u>H</u> 1<sup>3</sup>/<sub>16</sub>" 2<sup>1</sup>/<sub>2</sub>"

BC

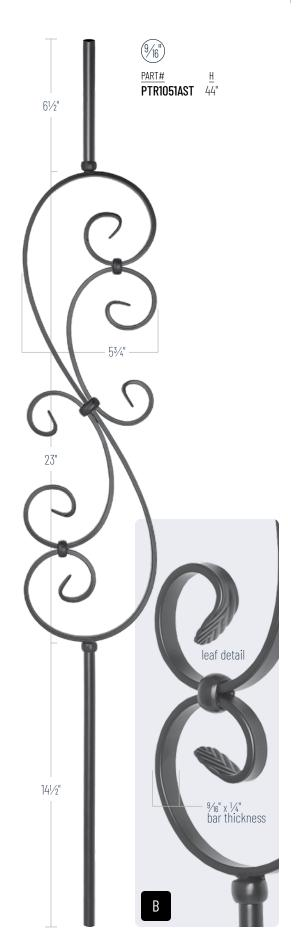
BN



### **POWDER COATED**












<u>PART#</u> <u>L</u> **PTPLSQ1296** 96"

96" -----









### (5/8") ROUND

PART# <u>L</u>
PTRPLN5896 96"

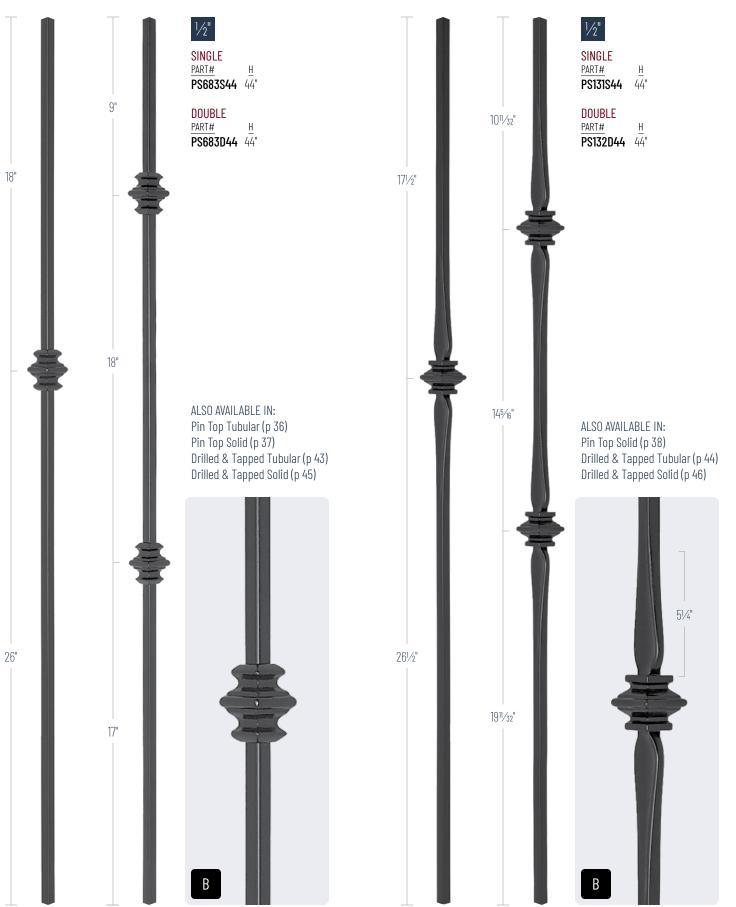
96" -----





# MILL FINISH (Unfinished Balusters, Please Inquire) **WELDED BASE** PART# PART# PART# PART# <u>н</u> 35" PSM1S 44" PSM1 44" PSML00P 44" PSWC35 381/8" PSWC3878 PSWC44 44" Comes with a pre-welded base and cover. Available in STAINLESS STEEL TUBULAR p 53 21/4" -31/8" — 24" 24" 28" Н 14" 14" 12" BR

### **POWDER COATED**



### **POWDER COATED**







## PIN TOP

Our classic pin top balusters offer elegance and simplicity. Available in our most popular designs and finishes, these balusters are easy to install, transforming your staircase into a focal point that commands attention as soon as one enters your home.

The image to the right utilizes our 1/2" PS1051/1 pin top solid scroll baluster (p 40) accompanied by our 1/2" MSBLANK35 (p 15) and PT683S44 (p 17) tubular balusters in Textured Black to create this majestic staircase.





#### **DESIGN YOUR OWN BALUSTER**

Start with MSBLANK44P baluster.

(2) Choose a collar from p 61-62.

Shown with PSMC112SSS


3 Adjust and tighten collar to preferred location.




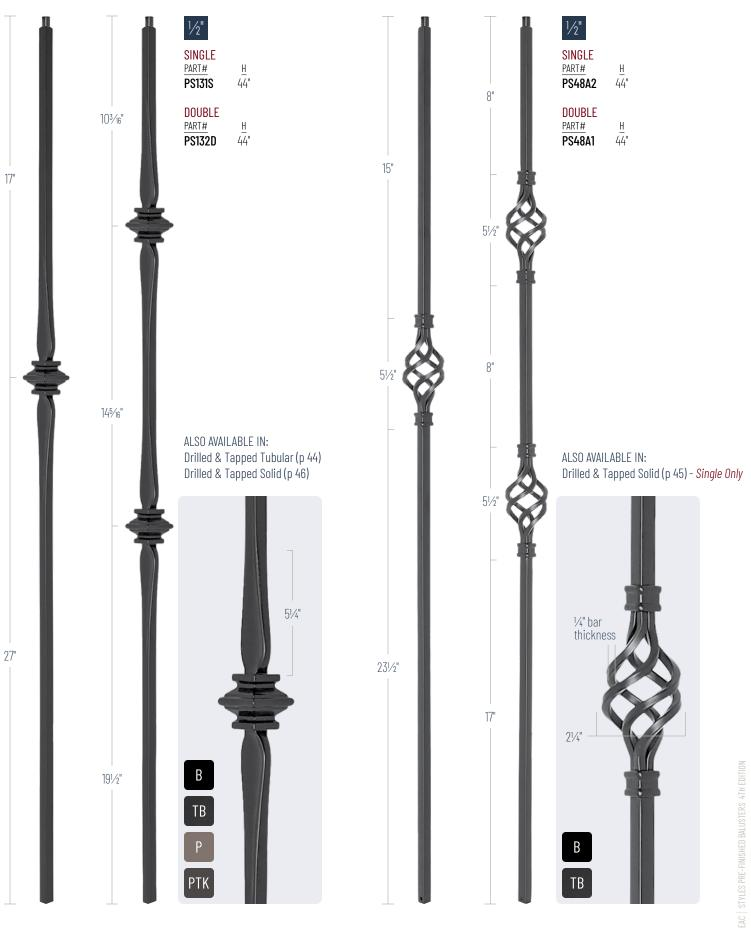
 $\begin{array}{cccc} \underline{\text{PART\#}} & \underline{\underline{W}} & \underline{\underline{H}} \\ \textbf{PSMC112SSS} & 11/8" & 17/8" \end{array}$ 

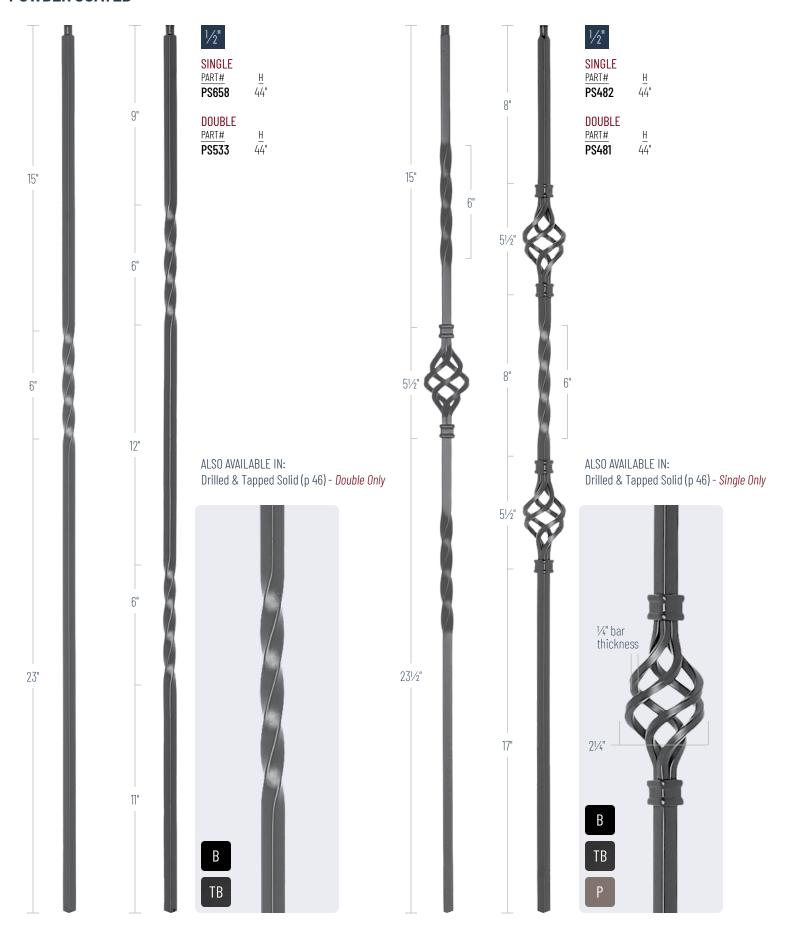
SS

44"

















## DRILLED & TAPPED

Our drilled and tapped balusters are an excellent choice for your modern staircase. Available in a variety of heights and angles for landing and stairway applications, this line offers a clean look that is sure to impress!

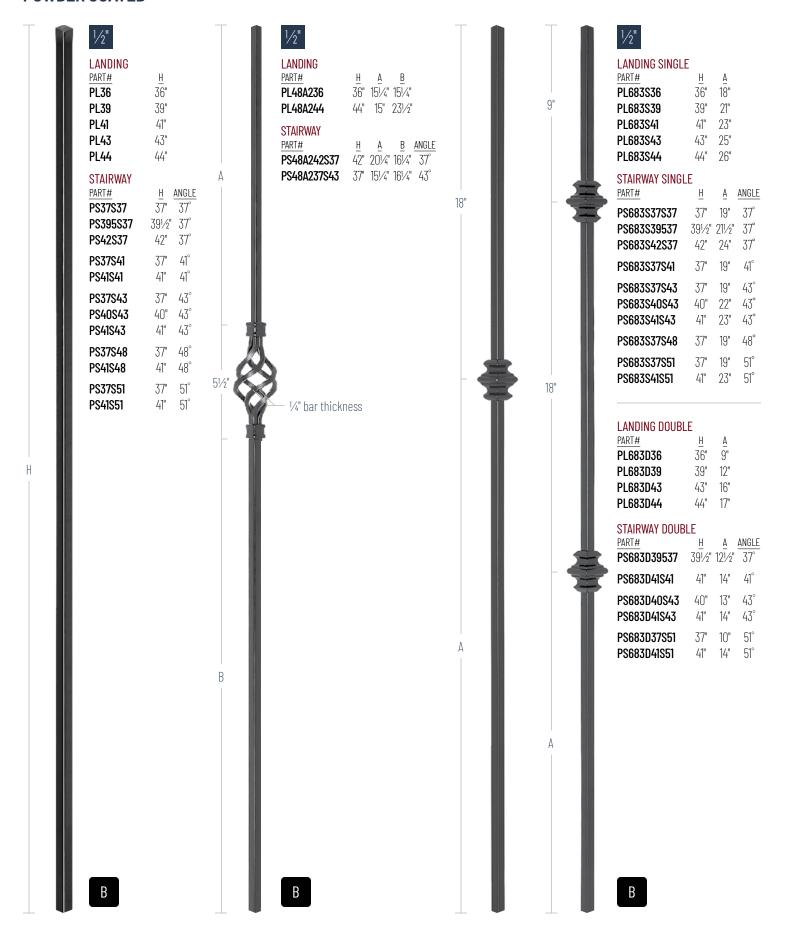
Available in our sleek Satin Black finish, these balusters are installed into a flat bar underneath a wooden handrail.














## DRILLED & TAPPED TUBULAR SQUARE

#### **STAINLESS STEEL**



#### LANDING PART#

PART# <u>H</u> SSBSQ12DTL36 36" SSBSQ12DTL44 44"

#### STAIRWAY

 PART#
 H
 ANGLE

 SSBS012DT37A
 44"
 37°

 SSBS012DT41A
 44"
 41°

 SSBS012DT43A
 44"
 43°

 SSBS012DT48A
 44"
 48°












## STAINLESS STEEL

Take your staircase to the next level with our line of stainless steel balusters. Available in our brushed stainless finish, you have the option of tubular or solid. Add a collar as a decorative element to incorporate your individual taste into the design.

Want something even more unique? Choose from our new line of Coloured Stainless balusters for your home renovation. Available in Gold, Graphite Black, and Satin Bronze, these balusters are both stylish and modern.






(5/8")


PART#

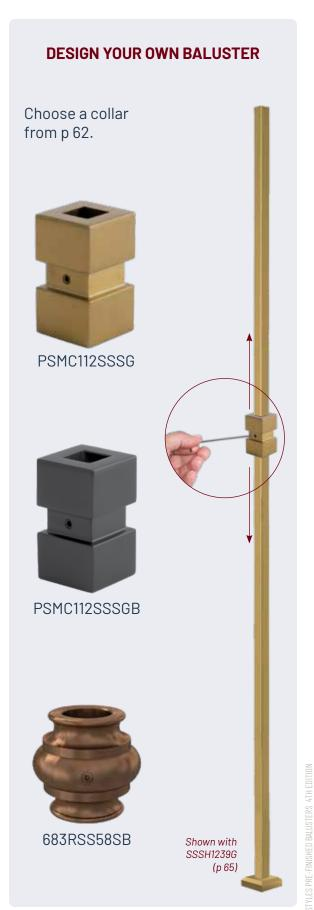
SSB5844T


<u>Н</u> 44"

**SQUARE** 









#### **ROUND**

#### **WELDED BASE**





# **SQUARE ROUND** PART# <u>н</u> 35" PART# <u>H</u> 44" $\begin{array}{ccc} \underline{\text{PART\#}} & \underline{\underline{\text{H}}} \\ \textbf{SSBCRYAPLNGB} & 44 \end{array}$ SSBSQ1235S SSBCRYPLAIN SSBSQ1244S 44" <u>Н</u> 44" PART# SSB5844S Н 44" 44" SS SS GB

13/4"

15/8"

#### SINGLE AND DOUBLE CRYSTAL BALUSTERS

### **AVAILABLE SPHERES**



15/8"







## COLLARS, SHOES & HANDRAIL BRACKETS

Put the finishing touch on your new staircase with one of our attractive collars. With a wide selection of finishes and designs, we are confident that you will be able to transform your vision into reality. Choose from our shoes to complete the look of your staircase. We also carry a collection of square and round handrail brackets in all your favourite finishes.

The image to the right features the use of our 1/2" PSMC112 collar(p 61) and 1/2" PS1239 shoe (p 63) with our 1/2" PSPLAIN baluster (p 37) in Satin Black. Our modern chamfered WH413430 wood handrail (p 83) serves as a beautiful contrast to the 4" WPT448 wood posts (p 78) in Painted Poplar.



## **COLLARS WITH SET SCREWS**

#### **POWDER COATED SQUARE**



#### **ELECTRO PLATED ROUND**



#### **STAINLESS STEEL SQUARE**








#### **STAINLESS STEEL ROUND**









 $\frac{W}{13/16}$ "  $\frac{H}{1}$ "

5/8" PART#
SSBSC58RND

SS

#### STAINLESS STEEL COLOURED





#### **POWDER COATED SQUARE**





71/2"

PS12712









\*B & TB only

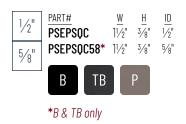


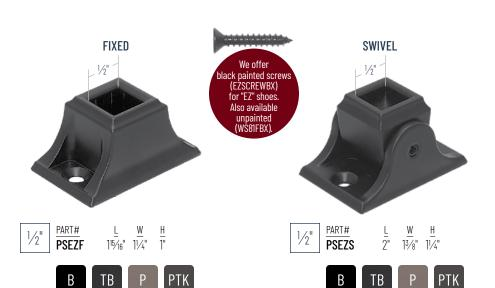















#### **POWDER COATED ROUND**













15/16" 3/8"



#### WITH SET SCREW





#### ANGLED WITH SET SCREW















#### **BEVELLED COVER**





TB

#### **ELECTRO PLATED ROUND**

#### WITH SET SCREW

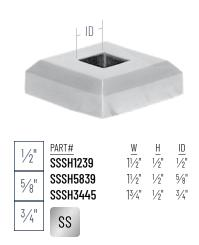


PART# 5/8" EPE58 <u>W</u> 1½"


BC

BN

#### STAINLESS STEEL SQUARE







#### **STAINLESS STEEL ROUND**








#### STAINLESS STEEL COLOURED























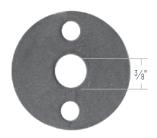






































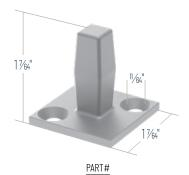









#### **ACCESSORIES**



**EZTINSERT-A** Use with 1/2" tubular balusters p 15-21

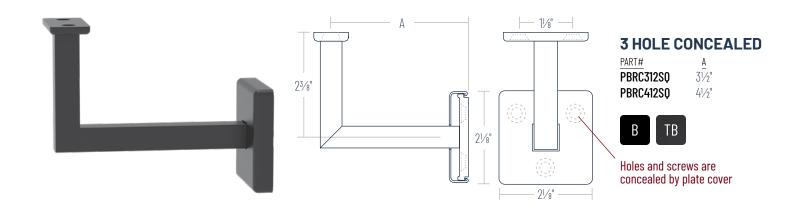


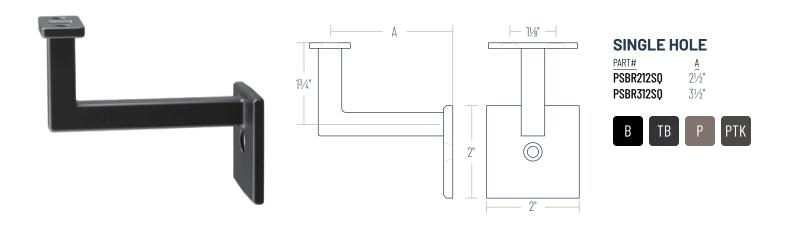
PART# PTCOILPIN12 Use with 1/2" tubular balusters p 52-54

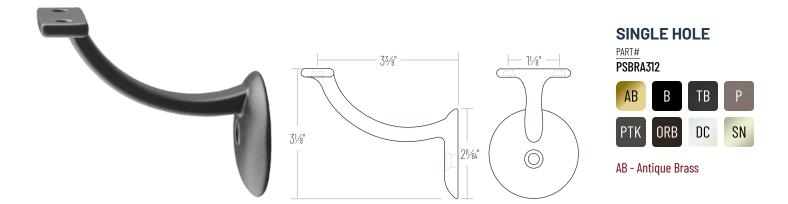


PART# PTINSERT Use with 1/2" tubular balusters p 15-21

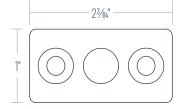
Hardware included with powder coated or plated brackets.





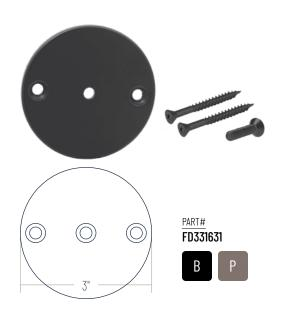




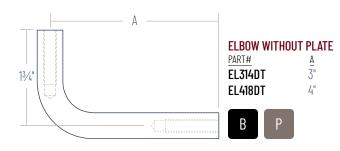

















PART# EL418PPKG

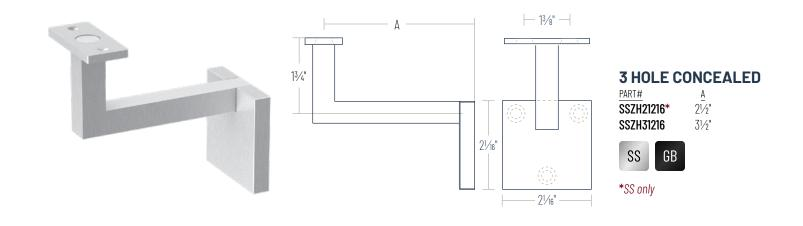




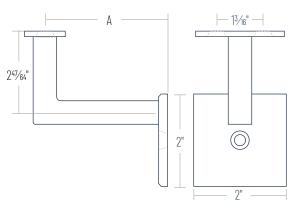


Includes:

EL418PLATE & FD331631





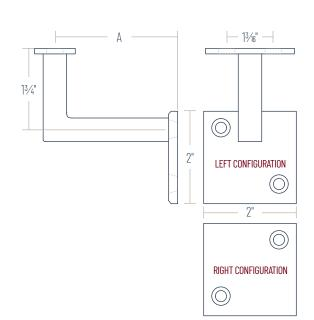


### **SINGLE HOLE**

PART# Δ/SSZH0070116S 2½" SSZH0072116S 3½"

SS





#### **DOUBLE HOLE**

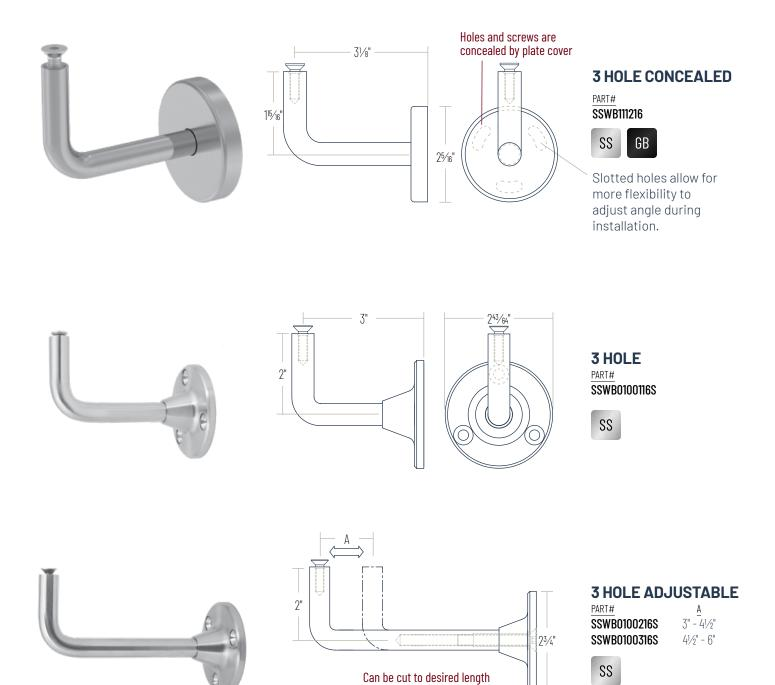
 
 PART# SSZH0070100S
 A 2½"
 LEFT

 SSZH0070101S
 2½"
 RIGHT

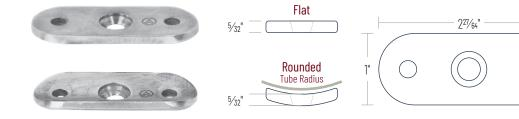
 SSZH0071116S
 3½"
 LEFT

 SSZH0071105S
 3½"
 RIGHT

SS



# The above brackets include a choice of flat or rounded handrail attachment plates.



TUBE RADIUS
Flat
38.1mm (1.5")
42.4mm (1.66")
50.8mm (2")





# WOOD PRODUCTS

Our Wood selection consists of balusters, posts, post caps, handrails, and trims. Need a beautiful post or handrail to complement your staircase? Whether your preference is traditional or modern, choose from our offerings in Hard Maple and Oak, all of which you can stain in your desired colour. All wood balusters are available in Painted Poplar.

Hard Maple

HM

Oak

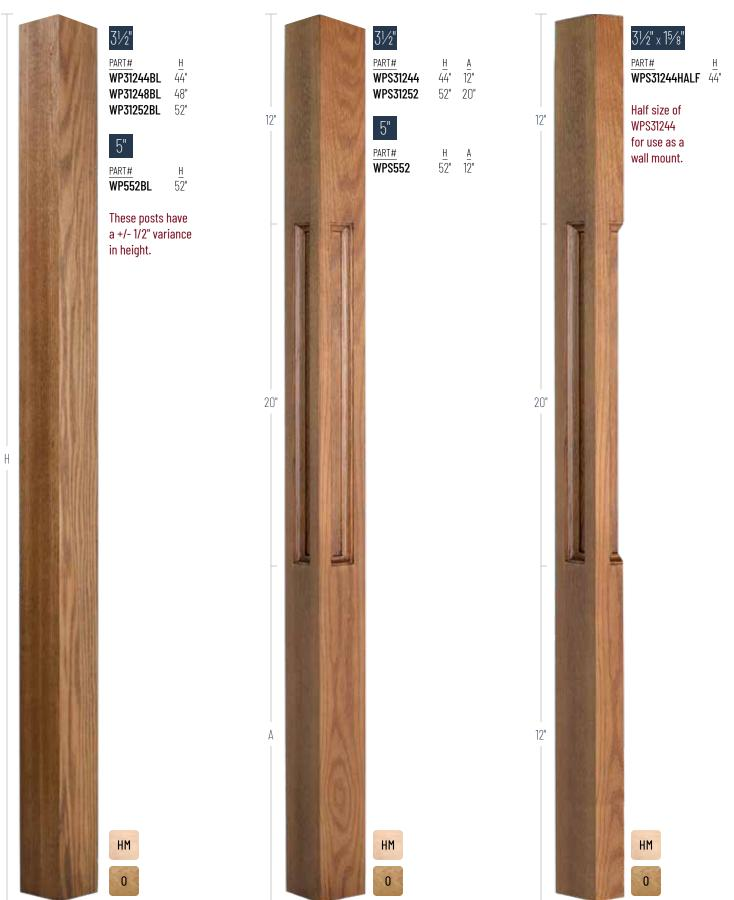
Painted Poplar

PP









## WOOD **POSTS**











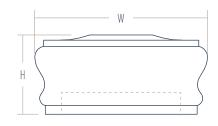










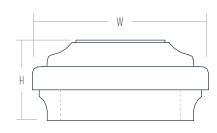


PART#	W	Н	FITS OVER
WCA234*	37/8"	13/4"	23/4"
WCA312	43/4"	13/4"	31/2"
WCA5	61/4"	13/4"	5"

НМ	0
----	---

\*Oak only

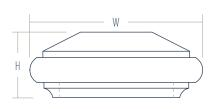




PART#	<u>₩</u>	<u>H</u>	FITS OVER
WCB234	41/ <sub>16</sub> "	17/8"	2 <sup>3</sup> / <sub>4</sub> "
WCB312	47/ <sub>8</sub> "	17/8"	31/ <sub>2</sub> "
НМ	0		

*	η	п	k	n	n	lv	
(	J	u	Λ	U	Ш	ı y	





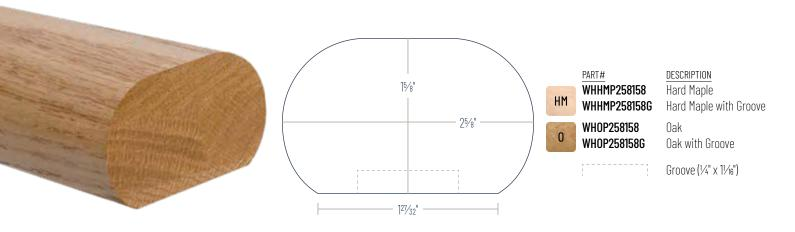
PART#	W	Н	FITS OVER
WCC312	5 <sup>5</sup> /16"	21/32"	31/2"
WCC5	613/16"	21/32"	5"
нм	0		



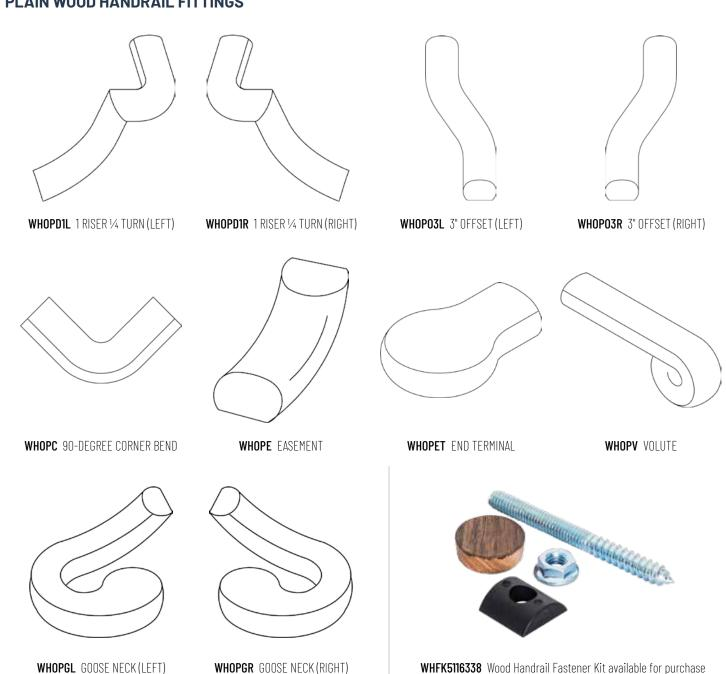


PART#	W	Н	FITS OVE
WCD312	5½16"	19/16"	31/2"
WCD5	61/2"	19/16"	5"
	3000		

### PLAIN WOOD HANDRAIL (approximately 12' lengths)



#### **PLAIN WOOD HANDRAIL FITTINGS**



### **COLONIAL WOOD HANDRAIL** (approximately 12' lengths)

HM

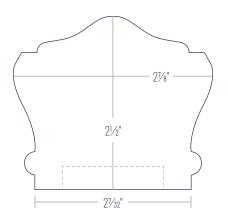
PART# WHHMC278212 WHHMC278212G DESCRIPTION Hard Maple

Hard Maple with Groove

WH0C278212 WH0C278212G

0ak Oak with Groove

Groove (1/4" x 11/16")

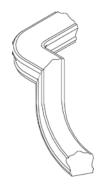




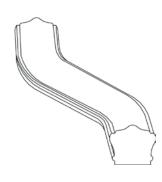
### **COLONIAL WOOD HANDRAIL FITTINGS**



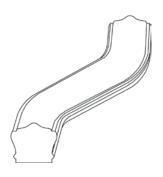
WHOCD1L 1 RISER 1/4 TURN (LEFT)



WHOCD1R 1 RISER 1/4 TURN (RIGHT)



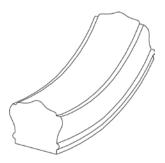
WHOCO6L 6" OFFSET (LEFT)



WHOCOGR 6" OFFSET (RIGHT)



WHOCC 90-DEGREE CORNER BEND



WHOCE EASEMENT



WHOCET END TERMINAL



WHOCV VOLUTE

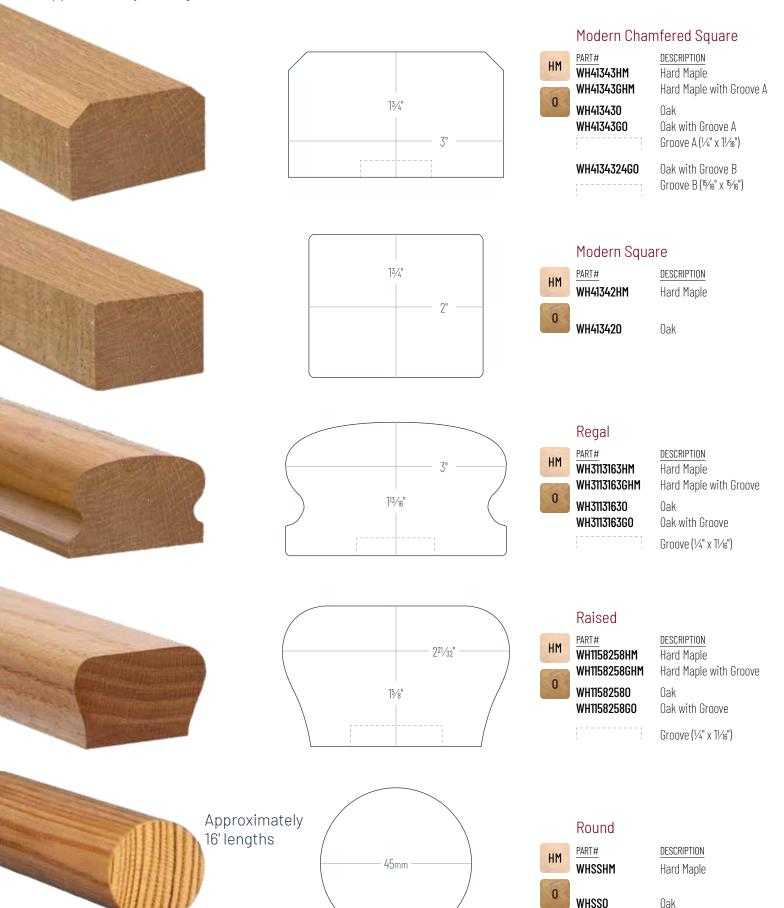


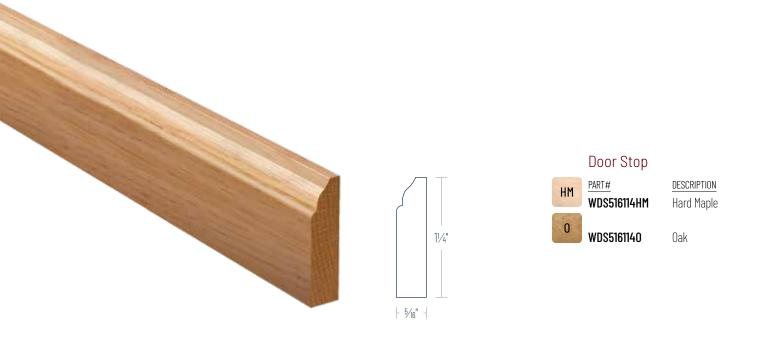
WHOCGL GOOSE NECK (LEFT)



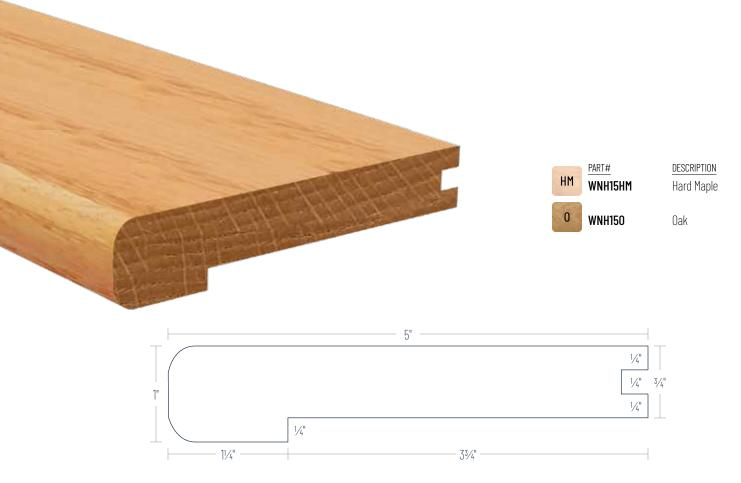
WHOCGR GOOSE NECK (RIGHT)

### Approximately 12' lengths





### WOOD **NOSING FOR HARDWOOD**



INDLA							
PART #	PAGE	PART #	PAGE	PART #	PAGE	PART #	PAGE
683RSS58	62	PL48244	46	PS48A2	38	PSEZFR58	64
683RSS916	62	PL48A236	45	PS48A237S43	45	PSEZFR916	64
683SS12	62	PL48A244	45	PS48A242S37	45	PSEZS	63
8524SS12	65	PL53336	46	PS496C1	31	PSEZSR58	64
E12SSSET	65	PL53344	46	PS496C2	31	PSEZSR916	64
E58SSSET	65	PL683D36	45	PS533	39	PSL115NCS	32
E916SSSET	65	PL683D39	45	PS53341S43	46	PSL115TPS	32
E9481SS58	62	PL683D43	45	PS53341S51	46	PSM1	29
EL314DT	68	PL683D44	45	PS5839	63	PSM1S	29
	68			PS64I2T14	31		
EL314PLATE		PL683S36	45			PSMC112	61
EL418DT	68	PL683S39	45	PS64I3T14	31	PSMC112S	4, 61
EL418PLATE	68	PL683S41	45	PS658	39	PSMC112SS	62
EL418PPKG	68	PL683S43	45	PS683D	37	PSMC112SSS	35, 62
ELPLATE	68	PL683S44	45	PS683D37S51	45	PSMLOOP	29
EP12SQ35	15	PS131S	38	PS683D39537	45	PSPLAIN	37
EP12SQ44	15	PS131S36S43	46	PS683D40S43	45	PSPLAINR	31
EP34RD35	23	PS131S37S37	46	PS683D41S41	45	PSTLRBR35	21
EP34RD44	23	PS131S37S41	46	PS683D41S43	45	PSTLRBR44	21
EP58RD35	23	PS131S37S43	46	PS683D41S51	45	PSWC35	29
EP58RD44	23	PS131S37S51	46	PS683D44	30	PSWC3878	29
EP58SQ44	15	PS131S39537	46	PS683S	37	PSWC44	29
EPC134	61	PS131S41S43	46	PS683S37S37	45	PT1051AST	18
EPC458	61	PS131S41S51	46	PS683S37S41	45	PT131S44	17
EPC534	61	PS131S42S37	46	PS683S37S43	45	PT132D44	17
EPC658	23, 61	PS131S44	30	PS683S37S48	45	PT48144	20
EPC958	61	PS132D	38	PS683S37S51	45	PT48244	20
EPE58	64	PS132D39537	46	PS683S39537	45	PT48A144	19
EPL3	66	PS132D41S41	46	PS683S40S43	45	PT48A244	19
EPL5	66	PS132D41S51	46	PS683S41S43	45	PT53344	20
EZTINSERT-A	66	PS132D44	30	PS683S41S51	45	PT64I2T14	25
FD331631	68	PS1051/1	40	PS683S42S37	45	PT64I3T14	25
MS1235	19	PS1051/1L	40	PS683S44	30	PT65844	20
MS1244		PS1051/1RD	32	PS683SET	61	PT683D35	17
	19						
MS1544	18	PS1239	63	PS8524	63	PT683D44	17
MS1744	18	PS12712	4, 63	PS8524R	64	PT683S35	17
MSBLAK44P	35	PS37S37	45	PS8525	63	PT683S44	17
MSBLANK35	15	PS37S41	45	PS8525R	64	PTCOILPIN12	66
MSBLANK44P	35	PS37S43	45	PS9503	63	PTINSERT	66
PBRC312SQ	67	PS37S48	45	PSBR212SQ	67	PTL131S36	44
PBRC412SQ	67	PS37S51	45	PSBR312SQ	67	PTL131S44	44
PL131S36	46	PS395S37	45	PSBRA312	67	PTL132D36	44
PL131S39	46	PS40S43	45	PSE58	64	PTL132D44	44
PL131S43	46	PS41S41	45	PSE916	64	PTL36	43
PL131S44	46	PS41S43	45	PSELCR58	64	PTL43	43
PL132D36	46	PS41S48	45	PSEPCR	64	PTL44	43
PL132D39	46	PS41S51	45	PSEPCS	63	PTL683D36	43
PL132D43	46	PS42S37	45	PSEPL1	66	PTL683D44	43
PL36	45	PS481	39	PSEPL1SS	66	PTL683S36	43
PL39	45	PS482	39	PSEPL2	66	PTL683S44	43
PL41	45	PS48237S41	46	PSEPL2SS	66	PTM1S	5
PL43	45	PS48237S43	46	PSEPSQC	63	PTM2	6
PL44	45	PS48237S51	46	PSEPSQC58	63	PTM2S	5
PL48236	46	PS48242S37	46	PSEPSQCSS	65	PTM3	6
PL48241	46	PS48A1	38	PSEZF	63	PTM35	21
1 2 102 11	10	101011	30	1 022	00		21

PART#	PAGE	PART #	PAGE	PART #	PAGE	PART #	PAGE
PTM3S	5	SSB5844T	52, 54	SSZH0071116S	69	WH0C278212	82
PTM4	6	SSB5844TPL	54	SSZH0072116S	69	WH0C278212G	82
PTM44	21	SSBCRYADBLGB	56	SSZH21216	69	WHOCC	82
PTM44P	36	SSBCRYAPLNGB	55	SSZH31216	69	WHOCD1L	82
PTM44SS	53	SSBCRYASGLGB	56	W5091	78	WHOCD1R	82
PTM558S	9	SSBCRYDOUBLE	56	W5091HALF	78	WHOCE	82
PTMA	5	SSBCRYPLAIN	55	W5091NOIN	77	WHOCET	82
PTMB	5	SSBCRYSINGLE	56	WB11436	73	WHOCGL	82
PTMBALL1	11	SSBCRYSTALDI	56	WB11436BL	73	WHOCGR	82
PTMBALL2	11	SSBCRYSTALMA	56	WB11439	73		
PTMLOOP	6	SSBCRYSTALOA	56	WB11439BL	73	WHOCO6L	82
PTMOVAL1	7	SSBREC11244	53	WB11442	73	WHOCO6R	82
PTMOVAL2	7	SSBREC1235	53	WB11442BL	73	WHOCV	82
PTMPLAIN	3	SSBREC1244	53	WB13436BL	73	WH0P258158	81
PTMPLAIN58	9	SSBSC58RND	62	WB13439BL	73	WH0P258158G	81
PTMRING	7	SSBSQ1235S	55	WB13442BL	73	WHOPC	81
PTMRING2	7	SSBSQ1235T	53	WBC11436	73	WHOPD1L	81
PTMRPLAIN	11	SSBSQ1235TPL	53	WBC11439	73	WHOPD1R	81
PTP683D44	36	SSBSQ1244S	55	WBC11442	73	WHOPE	81
PTP683S44	36	SSBS01244T	52, 53	WBV151636	73	WHOPET	81
PTPLN58	25	SSBSQ1244TPL	53	WBV151639	73	WHOPGL	81
PTPLN5835	25	SSBSQ12DT37A	47	WBV151643	73	WHOPGR	81
PTPLSQ1296	25 27	SSBSQ12DT41A	47	WCA234	73 80	WHOPO3L	81
PTR1051AST	26	SSBSQ12DT41A	47	WCAZJ4 WCA312	80	WHOPO3R	81
PTR17	25	SSBSQ12DT48A	47	WCAS12 WCA5	80	WHOPV	81
PTR5083	26	SSBSQ12DTL36	47	WCB234	80	WHSSHM	83
PTR5084	26	SSBSQ12DTL44	47	WCBZ34 WCB312	80	WHSSO	83
PTRPLN12	25	SSBSQ3435T	53	WCC312	80	WNH15HM	84
PTRPLN34	25 25	SSBSQ3444T	53 53	WCC5	80		
PTRPLN5896	28	SSBSQ5835T	53 53	WCD312	80	WNH150	84
PTRPLN916	26 25	SSBSQ5844T	53 53	WCD512 WCD5	80	WP23442	79
PTS131S3737	25 44	SSC12	55 65	WD12112	75	WP234485	79
			65		75 84	WP234535	79
PTS131S39537 PTS131S4441	44	SSC34	65	WDS516114HM WDS5161140		WP31242	79
PTS13134441 PTS132D4441	44 44	SSC58 SSC916	65	WH1158258GHM	84 83	WP31244BL	74
	44	SSSH1239		WH1158258G0		WP312485	79
PTS3737	43 43	SSSH3445	65 65		83 83	WP31248BL	74
PTS39537				WH1158258HM		WP31252BL	74
PTS4141	43	SSSH5839	65	WH11582580	83	WP312535	79
PTS4143	43	SSSHRD58	65	WH3113163GHM	83	WP552BL	74
PTS4148	43	SSSHRD916	65	WH3113163G0	83	WP64978	77
PTS4151	43	SST583048	54 57	WH3113163HM	83 83	WPC31252	79
PTS4237	43	SSTSQ123048	53	WH31131630		WPI31252	79
PTS683D4237	43	SSUA0010116S	70	WH41342HM	83	WPM131252	76
PTS683D4441	43	SSUA0010316S	70	WH413420	83	WPMS31252	76
PTS683S4237	43	SSUA0010616S	70	WH4134324G0	83	WPMS312SLV	75
PTS683S4441	43	SSUA0010716S	70	WH41343GHM	83	WPMS5SLV	75
PTWC35	16	SSWB0100116S	70	WH41343G0	83	WPMSS31252	75
PTWC44	16	SSWB0100216S	70	WH41343HM	83	WPMSS552	75 75
SSB1235T	54	SSWB0100316S	70 70	WH413430	83	WPS31244	74
SSB1244T	54 57	SSWB111216	70	WHFK5116338	81	WPS31244HALF	74 74
SSB3444T	54	SSZH0070100S	69	WHHMC278212	82		
SSB5835T	54	SSZH0070101S	69	WHHMC278212G	82	WPS31252	74 77
SSB5835TPL	54 EE	SSZH0070116S	69	WHHMP258158	81	WPS552	74 70
SSB5844S	55	SSZH0071105S	69	WHHMP258158G	81	WPT448	78



#### **DISCLAIMER**

Please note that product images may not reflect an accurate depiction of the specified colours due to lighting effects during photography and printing outcomes. For exact colours, please contact us for product samples.

#### **BUILDING CODE DISCLAIMER**

The information provided is general in nature. It is not intended to be used or relied upon as our recommendation for the use, installation, or maintenance of the product.

We are not responsible for and have no role in the manner in which our products are used, installed, or combined in any particular project or environment.

The customer is solely responsible for complying with all applicable building codes and related regulations.

Before commencing a project, the customer should consult with appropriate building departments and/or its professional advisors to ensure compliance with all relevant requirements.



#### **CALGARY**